

Aturidåd Inadilånton Ikunumihan Guahan

Fiscal Year 2025 Proposed Budget

Adopted by the Board of Directors on September 26, 2024

Recommended & Certified by:

Melanie Mendiola Chief Executive Officer/Administrator

1_

Carlos P. Bordallo Deputy Administrator

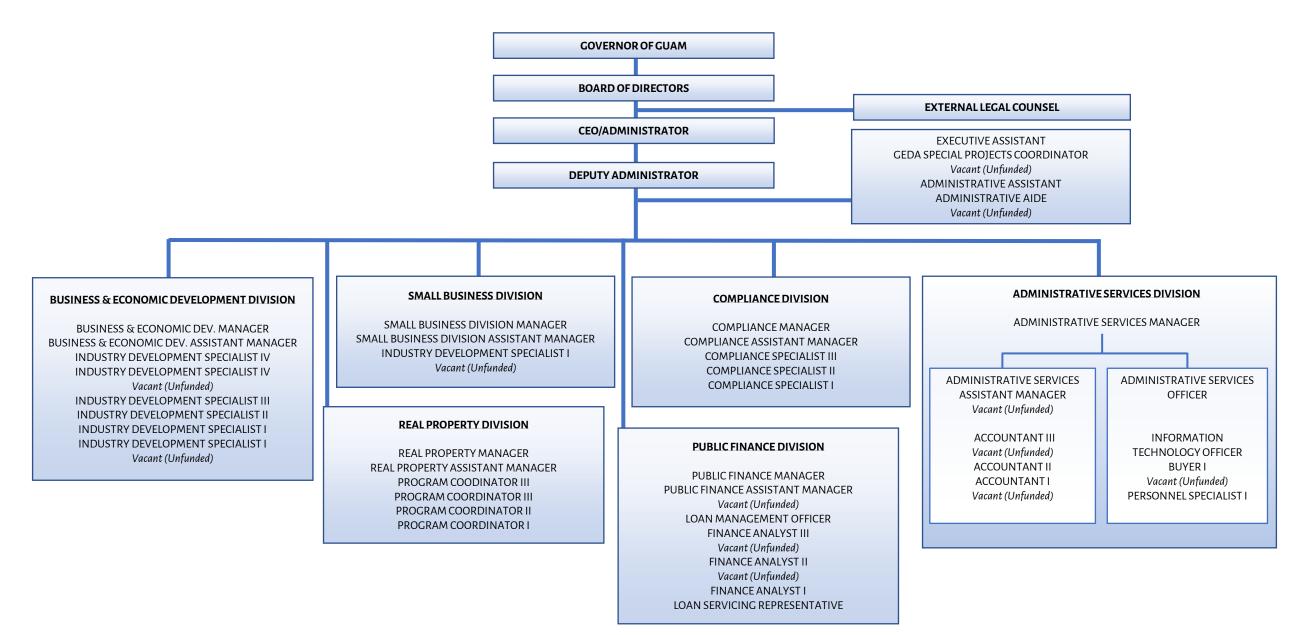
Davio John

Board Chairman

Sista Hutapea Board Secretary

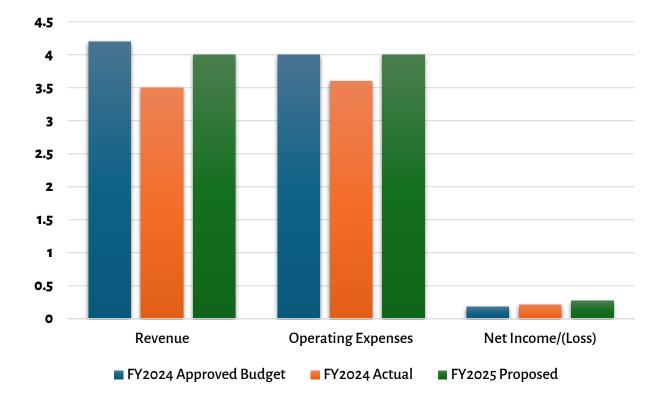
Approved by:

FY 2025 Organizational Chart



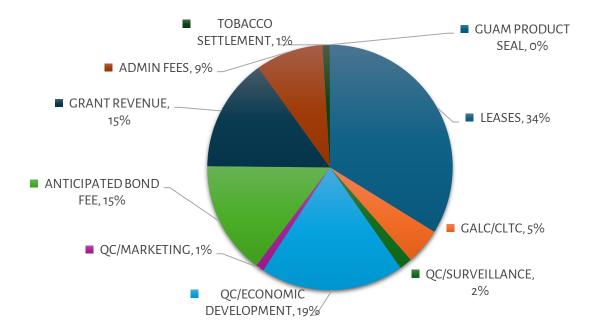
Budget Summary

	FISCAL YEAR 2024			FISCAL YEAR 2025		
BUDGET SUMMARY	APPROVED BUDGET		Projected Year-End		AMOUNT PROJECTED	
REVENUE	\$	4,212,871	\$	3,531,512	\$	4,020,716
OPERATING EXPENSES		4,161,394		3,618,305		3,999,603
NET OPERATING INCOME/(LOSS)		51,477		(86,793)		21,113
NON-OPERATING INCOME/LOSS		170,200		330,543		300,200
DEPRECIATION EXPENSE		45,000		32,026		40,000
NET INCOME/(LOSS)		176,677		211,724		281,313



Projected Revenues

	FISCAL YE	FISCAL YEAR 2025	
REVENUE SUMMARY	APPROVED	Projected Year-End	AMOUNT PROJECTED
OPERATING REVENUE			
ET CALVO MEMORIAL PARK	1,114,278	1,114,278	1,184,377
HARMON INDUSTRIAL PARK	145,539	145,539	151,298
CABRAS INDUSTRIAL PARK	27,212	27,212	27,212
TOTAL LEASES:	1,287,029	1,287,029	1,362,887
GALC/CLTC	186,486	186,486	185,865
QC/SURVEILLANCE	28,750	31,000	65,605
QC/ECONOMIC DEVELOPMENT	610,000	552,000	760,000
QC/MARKETING	2,500	2,500	42,500
ANTICIPATED BOND FEE	783,175	585,185	617,625
GRANT REVENUE	1,199,292	740,709	600,000
ADMIN FEES	114,639	107,944	348,000
TOBACCO SETTLEMENT	-	37,484	37,484
GUAM PRODUCT SEAL	1,000	1,175	750
TOTAL OPERATING REVENUE:	4,212,871	3,531,512	4,020,716
NON-OPERATING REVENUE			
INTEREST ON INVESTMENTS	70,000	129,033	100,000
INTEREST ON SAVING BANK ACCOUNTS	200	202	200
RESTRICTED - INVESTMENTS (GAIN/LOSS)	100,000	201,308	200,000
TOTAL NON-OPERATING REVENUE:	170,200	330,543	300,200
TOTAL REVENUE:	4,383,071	3,862,055	4,320,916



Projected Expenses

	FY 2024		FY 2025 PROPOSED	
EXPENSES	AUTHORIZED (GEDA 100)	Projected Year- End (GEDA 100)	GEDA (100)	
SALARIES & BENEFITS				
TOTAL SALARIES & BENEFITS:	2,594,036	2,509,385	2,505,558	
TRAVEL				
TOTAL TRAVEL:	223,836	223,836	110,517	
ECONOMIC DEVELOPMENT & PROMOTIONS				
TOTAL ECONOMIC DEVELOPMENT & PROMOTIONS:	131,476	38,308	224,200	
SUPPLIES & MATERIALS				
TOTAL SUPPLIES & MATERIALS:	4,000	3,510	4,500	
CONTRACTUAL SERVICES				
OFFICE SPACE	247,488	247,488	229,893	
LEGAL SERVICES	56,000	30,000	40,000	
INSURANCE	5,500	2,932	4,000	
AUDIT SERVICES	37,008	37,008	49,509	
COPIER LEASE	12,600	10,273	8,097	
OTHER PROFESSIONAL SERVICES	532,162	280,417	310,000	
GRANTS DISBURSEMENT	-	-	300,000	
SOFTWARE - LICENSING/MAINTENANCE	14,400	16,228	20,000	
MAINTENANCE- VEHICLES	3,500	2,709	2,500	
VEHICLE LEASE	12,000	-	-	
FUEL SERVICES	1,500	220	600	
POSTAL SERVICES	2,500	1,759	2,200	
SUBSCRIPTIONS & PERIODICALS	3,300	1,625	2,075	
ADVERTISING	18,400	9,142	10,000	
PRINTING & PHOTOCOPYING	6,000	1,105	500	
TOTAL CONTRACTUAL SERVICES:	952,358	640,904	979,562	
EQUIPMENT TOTAL EQUIPMENT:	10,600	100	20,000	
COMMUNICATION	10,000	100	20,000	
TELEPHONE - BASIC	2,500	1,041	1,928	
LONG DISTANCE	2,900	-	200	
WEBSITE	6,000	2,212	7,712	
ISP SERVICES	2,000	790	1,000	
TOTAL COMMUNICATIONS:	10,700	4,043	10,840	
MISCELLANEOUS	,,		,	
RETIREE SUPPLEMENTAL/ME/DEN/LIFE	125,000	98,695	100,000	
BOARD STIPENDS	-	-	-	
CONTINGENCY	5,000	144	500	
REFRESHMENTS/ENTERTAINMENT	5,000	2,369	3,000	
TRAINING & DEVELOPMENT	92,440	92,440	32,090	
MEMBERSHIP DUES/FEES	4,248		6,130	
CABLETV	1,200	539	1,200	
PTRS	500	10	500	
BANK CHARGES	1,000	436	1,000	
TOTAL MISCELLANEOUS:	234,388	198,217	160,170	
TOTAL OPERATIONAL EXPENSES:	4,161,394	3,618,305	3,999,603	
DEPRECIATION & AMORTIZATION	45,000		40,000	
TOTAL EXPENSES:			4,039,603	

Industrial Park Leases

E.T. CALVO MEMORIAL PARK	PROJECTED FY 2025 YEAR-END
Calvo Enterprises	\$ 3,872.41
Coral Reef Marine	28,225
Carpet Store	44,100
BMR	35,393
Fujita Property (Lot 1, Block 1)	69,064
Fujita Property (Lot 1/2, Block 6)	09,002
Guam Power Authority	102,240
Guam Power Authority	5,000
Pacific Charlie	26,400
Take Care - Dental Annex	
Take Care - Medical Center	427,450
Take Care - Parking Lot	1
Tai Fa	34,848
B&B Copy Express	32,590
S.H. Enterprises	190,170
United States Postal Service	56,31
T.A. Enterprise	7,884
Thirty Nine, LLC	120,822
TOTAL ET CALVO	1,184,37
IARMON INDUSTRIAL PARK	
Anna Wang Kao	63,77
Guam Dry Cleaners (Lot 5165-2S-R4)	8,92
Guam Dry Cleaners (Lot 5165-2S-NEW)	7,82
Hanssem	3,300
Guahan Waste Control (4800 sq. ft.) & (11880 sq. ft.)	8,32
KDAuto	1,58
Charles Corn Ent.	43,71
RJM Pacific Properties	2,85
Hon Tai (Sign King)	1,95
Harmon Field Warehouse Joint Venture	9,02
TOTAL HARMON INDUSTRIAL PARK	: 151,298
UAM ANCESTRAL LANDS COMMISSION TOTAL GUAM ANCESTRAL LANDS COMMISSION	N 185,86
CABRAS INDUSTIRAL PARK - ANNUAL	105,00
Guam United Warehouse	27,21
TOTAL CABRAS	
TOTAL LEASES	

Qualifying Certificates

QUALIFYING CERTIFICATE		Projected FY2025	Purpose
HOTEL INDUSTRY		II	
City Hill Co (Guam) dba Guam Plaza Hotel		22,860	Surveillance
City Hill Co (Guam) dba Guam Plaza Hotel		20,000	Marketing
RIHGA Royal Laguan Guam Resort (Sheraton)		13,995	Surveillance
RIHGA Royal Laguan Guam Resort (Sheraton)		20,000	Marketing
TNN Guam, Inc. dba TSUBAKI HOTEL		17,000	Surveillance
	Total:	93,855	
DOMESTICINSURER			
Century Insurance Company (Guam) LTD		1,000	Surveillance
Century Insurance Company (Guam) LTD		100,000	Economic Dev.
Marianas Captive Group, Inc		1,000	Surveillance
TakeCareInsurance Risk ManagementServices (TIRMS)		1,000	Surveillance
	Total:	103,000	
MEDICAL INDUSTRY			
Guam Regional Medical City		450,000	Economic Dev.
Guam Regional Medical City		2,000	Surveillance
	Total:	452,000	
MANUFACTURING INDUSTRY			
Guam Brewery		2,000	Surveillance
Guam Brewery		2,500	Marketing
	Total:	4,500	
GUAM BASED TRUST			
Eun Family Trust		250	Surveillance
	Total:	250	
TAX CREDIT			a :!!
Guam Basketball Confederation- Tiyan Gym		1,500	Surveillance
National Football Association		1,500	Surveillance
National Tennis Federation		1,500	Surveillance
	Total:	4,500	
OTHER (Potential)			
Other pending	T 1	210,000	Economic Dev.
	Total:	,	
TOTALQCRE	VENUES:	868,105	
a			
Surveillance		65,605	
Economic Development		760,000	
Marketing Revenues		42,500	

Bond Fees

FY 2024					
PROJECTED BOND FEES			ACTUAL		
AGENCY	PAR AMOUNT	GEDA FEES	PAR AMOUNT	GEDA FEES	
Simon Sanchez High School Lease-Leaseback Financing (PL 37-22)	166,365,000	362,730			
Department of Public Works Garvee	35,000,000	100,000			
US Bank Industrial Development Authority - GEDA Fees		1,825		1,825	
Guam Waterworks Authority 2013 Refunded and 2014 Forward Financing	144,310,000	318,620	184,850,000	424,700	
Guam Power Authority Revenue Refunding Bonds (New)			54,830,000	164,660	
TOTAL	345,675,000	83,175	239,680,000	591,185	

FY 2025				
PROJECTED BOND FEES				
AGENCY	PAR AMOUNT	GEDA FEES		
Simon Sanchez High School Lease-Leaseback Financing (PL 37-22)	166,365,000	362,730		
Department of Public Works Garvee	35,000,000	100,000		
US Bank Industrial Development Authority - GEDA Fees		4,895		
Guam International Airport Authority (New)	46,695,000	150,000		
TOTAL	: 248,060,000	617,625		